## FY23 Annual Service Plan

Presentation to the TriMet Board of Directors

March 23, 2022



## **FY23 Annual Service Plan**

#### **COVID-19 Impact**

- Decrease in riders; less revenue
- Operator Shortage

**Changes focused on FX Division startup** 



## **FX Division Startup**



#### **FX Division**

- TriMet's 1<sup>st</sup> BRT Line
- September 18, 2022

- 6 min./12 min. service
- Replaces Line 2-Division



# Line 10-Route Change/Service Increase

#### Line 10-Harold

- Route change
- Weekday 20/30 min. service
- New 30 min. weekend service





## **FY23 Annual Service Plan**

#### Outreach - Fall '20/Winter '21

- Online outreach (Riders Club, list serves, social media)
- Advertisements in newspapers
- Postcards to all homes/businesses within ¼ mile of the affected routes (in English & Spanish)
- Posted bus stops
- 3 open house meetings (2 English/1 Spanish)
- TriMet advisory committees
  - **TEAC**
  - > CAT



## **FY23 Annual Service Plan**

**Outreach via Community Based Organizations** 





Slavic Community
Center of NW



## **FY22 Annual Service Plan**

Line	Comments	Support	Oppose	Neutral
Line 2-Division	57	26%	32%	42%
Line 10-Harold	88	42%	33%	25%







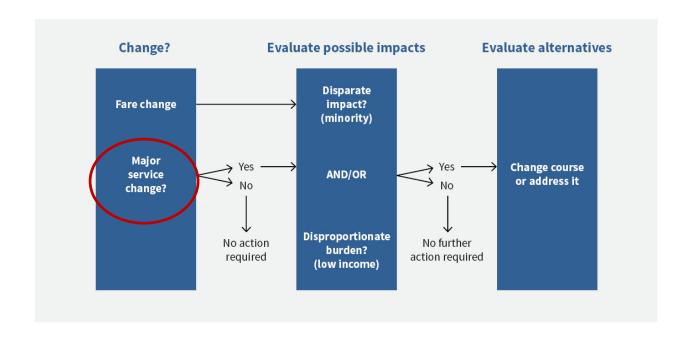


#### Title VI of the Civil Rights Acts of 1964

"No **person** in the United States shall, on the grounds of **race**, **color** or **national origin**, be excluded from participation in, be denied the benefits of, or be subjected to **discrimination** under **any program or activity receiving Federal Financial assistance**."



## **Title VI Service Equity Analysis**





## **Major Service Change Threshold**

#### FX 2 – Division:

**New Transit Line** 

#### Line 2 – Division:

Retire Line

#### Line 10 - Harold St:

Re-route, Frequency increase over 15% on weekdays, span increase over 15% on weekdays, and span increase over 15% on weekends

\*Minor reductions not included in the analysis



# Different analysis for each type of Major Service Change

Major Service Increases



**Major Service Reduction** 



Other Major Service Changes

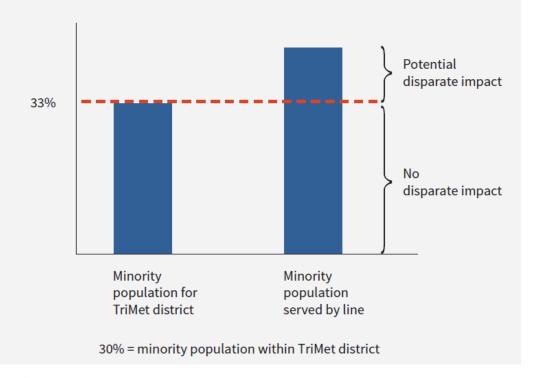


TriMet's Disparate Impact and Disproportionate Burden policies have established thresholds to Evaluate Possible Impacts.

Title VI policies applied to linelevel and system level analysis

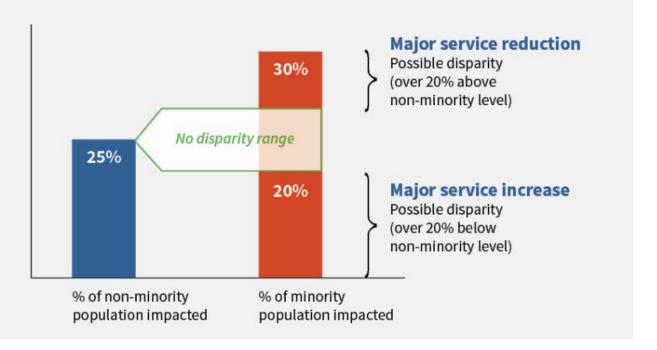


## Testing for "Disparate Impact" on a Single Line (Service Reduction)





#### Testing for "Disparate Impact" at the System Level





## **System Level**

#### **Disparate Impact Analysis (Minority Population)**

Pct. of TriMet District Non-Minority Pop Negatively Impacted	Minority Pop Disparate Impact Threshold	Pct. of TriMet District Minority Pop Negatively Impacted	Potential Disparate Impact?
0.16%	More than 0.2%	0.06%	No

A slightly greater percentage of the District's non-minority population will be negatively impacted

Per the Title VI Policy, the findings do not result in a disparate impact



## **System Level**

**Disproportionate Burden Analysis (Low-income Population)** 

Pct. of TriMet District	Low-Income Pop	Pct. of TriMet District	Potential
Higher Income Pop	Disparate Impact	Low Income Pop	Disproportionate
Negatively Impacted	Threshold	Negatively Impacted	Burden?
0.15%	More than 0.18%	0.15%	No

District's low income and higher income populations will be similarly impacted

Per the Title VI Policy, the findings do not result in a disproportionate burden



# Different analysis for each type of Major Service Change



Major Service Increases



**Major Service Reduction** 

Other Major Service Changes



## **System Level**

#### **Disparate Impact Analysis (Minority Population)**

Pct. of TriMet District Non-Minority Pop Positively Impacted	Minority Pop Disparate Impact Threshold	Pct. of TriMet District Minority Pop Positively Impacted	Potential Disparate Impact?
6%	Less than 4.8%	6.6%	No

A slightly greater percentage of the District's minority population will be positively impacted

Per the Title VI Policy, the findings do not result in a disparate impact



## **System Level**

#### **Disproportionate Burden Analysis (Low-income Population)**

Pct. of TriMet District	Low-Income Pop	Pct. of TriMet District	Potential
Higher Income Pop	Disparate Impact	Low Income Pop	Disproportionate
Positively Impacted	Threshold	Positively Impacted	Burden?
5.6%	Less than 4.5%	9.3%	No

A greater percentage of the District's low-income population will be positively impacted

Per the Title VI Policy, the findings do not result in a disproportionate burden



## **Service Equity Analysis Conclusions**

- 1. No system level disparate impact for the two major service increases.
- 2. No system level disproportionate burden for the 2 major service increases.
- 3. All improvements are on lines in service areas with above average minority populations and with average-or-above low-income populations.
- 4. No system level disparate impact or disproportionate burden for the 2 major service decreases.
- 5. No adverse effect from the major service reduction (Line 10) for minority and low-income populations.

Therefore, the results of the service equity analysis does not require a modification of the proposed changes



### **Next Steps**

• March 23:

First TriMet Board Reading and Public Hearing

• April 15:

Public Comment on Title VI Analysis concludes

April 27: Second Board Reading

